

Admin Assignment 6: what did you find? Assignment 7

Priors

Coin1 data: 3 Heads and 1 Tail Coin2 data: 30 Heads and 10 tails

Coin3 data: 2 Tails

Coin4 data: 497 Heads and 503 tails

If someone asked you what the probability of heads was for each of these coins, what would you say?

Basic steps for probabilistic modeling

Step 1: pick a model

Step 2: figure out how to estimate the probabilities for the model

Step 3 (optional): deal with

overfitting

Probabilistic models

Which model do we use, i.e. how do we calculate p(feature, label)?

How do train the model, i.e. how to we we estimate the probabilities for the model?

How do we deal with overfitting?

Training revisited

What we're really doing during training is selecting the Θ that maximizes:

 $p(\theta \mid data)$

i.e.

$$\theta = \operatorname{argmax}_{\theta} p(\theta \mid data)$$

That is we pick the most likely model parameters given the data

Estimating revisited

We want to incorporate a prior belief of what the probabilities might be

To do this, we need to break down our probability

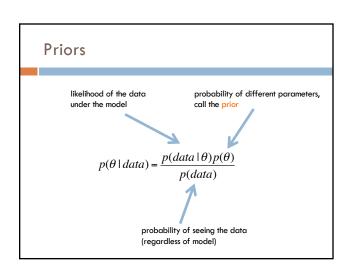
$$p(\theta \mid data) = ?$$

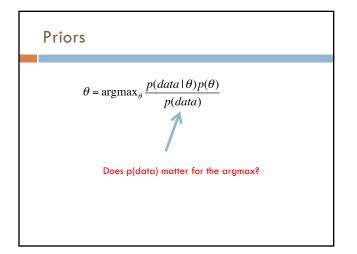
(Hint: Bayes rule)

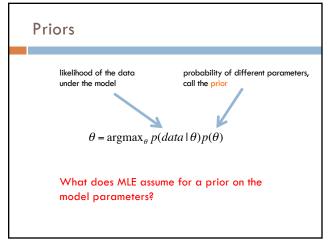
Estimating revisited

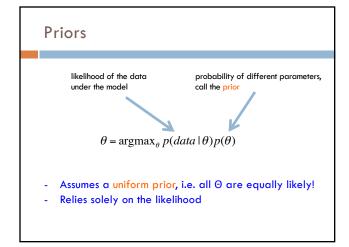
What are each of these probabilities?


$$p(\theta \mid data) = \frac{p(data \mid \theta)p(\theta)}{p(data)}$$

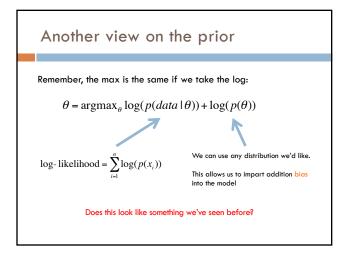


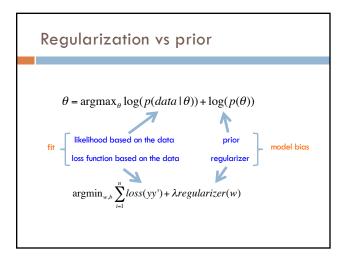





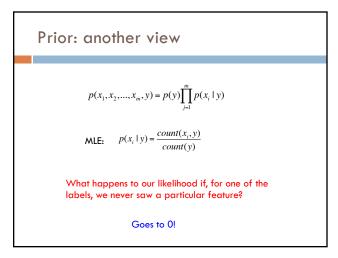


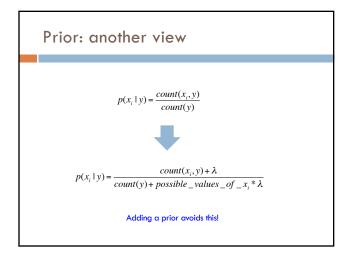


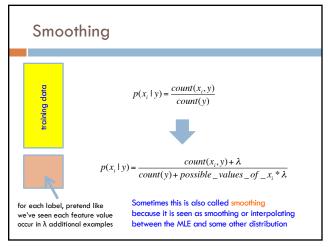




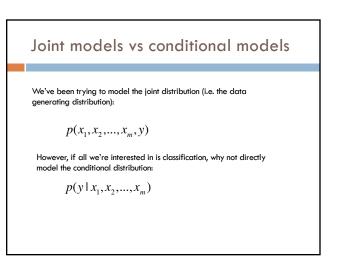




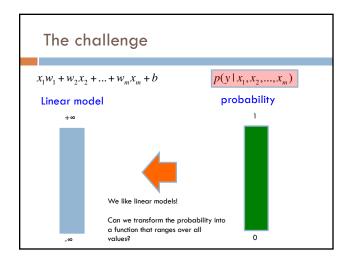


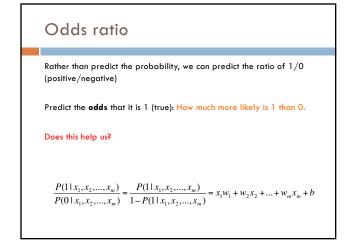


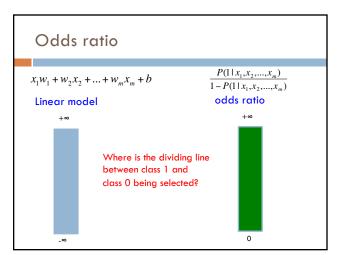
Basic steps for probabilistic modeling Probabilistic models Which model do we use, Step 1: pick a model i.e. how do we calculate p(feature, label)? Step 2: figure out how to How do train the model, estimate the probabilities for i.e. how to we we the model estimate the probabilities for the model? Step 3 (optional): deal with How do we deal with overfitting overfitting?

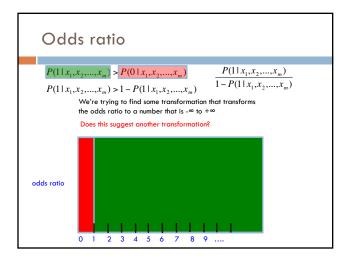


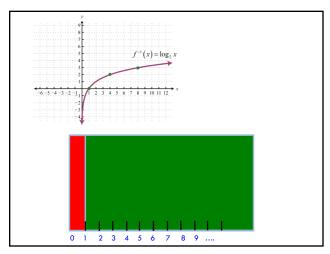
A first try: linear $p(y \mid x_1, x_2, ..., x_m) = x_1 w_1 + w_2 x_2 + ... + w_m x_m + b$ Any problems with this? - Nothing constrains it to be a probability - Could still have combination of features and weight that exceeds 1 or is below 0

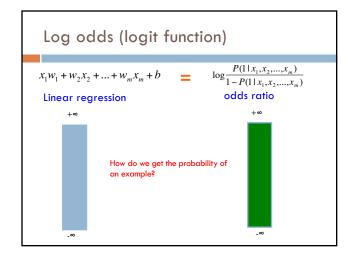


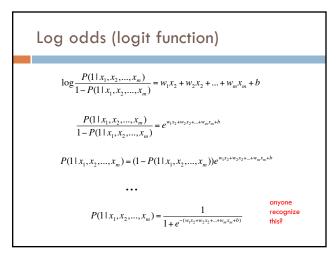






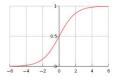






Logistic function

$$logistic = \frac{1}{1 + e^{-x}}$$



Logistic regression

How would we classify examples once we had a trained model?

$$\log \frac{P(1 \mid x_1, x_2, \dots, x_m)}{1 - P(1 \mid x_1, x_2, \dots, x_m)} = w_1 x_2 + w_2 x_2 + \dots + w_m x_m + b$$

If the sum > 0 then p(1)/p(0) > 1, so positive

if the sum < 0 then p(1)/p(0) < 1, so negative

Still a linear classifier (decision boundary is a line)

Training logistic regression models

How should we learn the parameters for logistic regression (i.e. the w's and b)?

$$\log \frac{P(1 \mid x_1, x_2, ..., x_m)}{1 - P(1 \mid x_1, x_2, ..., x_m)} = w_1 x_2 + w_2 x_2 + ... + w_m x_m + b$$
parameters
$$P(1 \mid x_1, x_2, ..., x_m) = \frac{1}{1 + e^{-(w_1 x_2 + w_2 x_2 + ... + w_m x_m + b)}}$$

$$P(1 \mid x_1, x_2, ..., x_m) = \frac{1}{1 + e^{-(w_1 x_2 + w_2 x_2 + ... + w_m x_m + b)}}$$

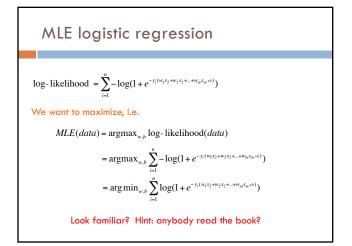
MLE logistic regression

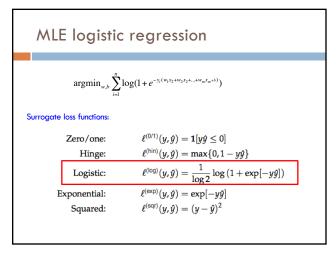
Find the parameters that maximize the likelihood (or log-likelihood) of the data:

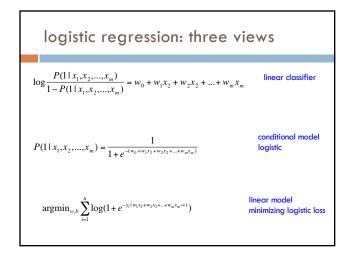
$$\log\text{-likelihood} = \sum_{i=1}^{n} \log(p(x_i))$$


$$= \sum_{i=1}^n \log \left(\frac{1}{1 + e^{-y_i(w_i x_2 + w_2 x_2 + \dots + w_m x_m + b)}} \right) \qquad \text{assume labels 1, -1}$$

$$= \sum_{i=1}^{n} -\log(1 + e^{-y_i(w_1x_2 + w_2x_2 + \dots + w_mx_m + b)})$$

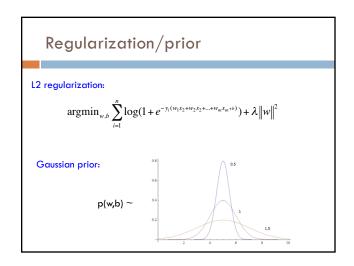




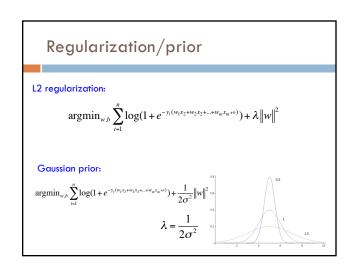


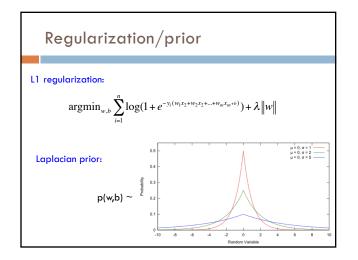



$\begin{aligned} & \operatorname{Regularization/prior} \\ & \operatorname{argmin}_{w,b} \sum_{l=1}^{n} \log(1 + e^{-y_{l}(w_{l}x_{2} + w_{2}x_{2} + \ldots + w_{m}x_{m} + b)}) + \lambda regularizer(w,b) \\ & \text{or} \\ & \operatorname{argmin}_{w,b} \sum_{l=1}^{n} \log(1 + e^{-y_{l}(w_{l}x_{2} + w_{2}x_{2} + \ldots + w_{m}x_{m} + b)}) - \log(p(w,b)) \\ & \text{What are some of the regularizers we know?} \end{aligned}$

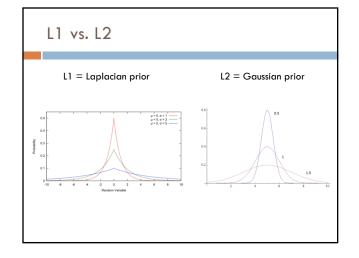


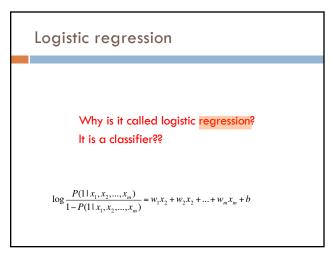
Regularization/prior 1.2 regularization: $\operatorname{argmin}_{w.b} \sum_{l=1}^{n} \log(1 + e^{-y_{l}(w_{l}x_{2} + w_{2}x_{2} + ... + w_{m}x_{m} + b)}) + \lambda \|w\|^{2}$ Gaussian prior: $\operatorname{argmin}_{w.b} \sum_{l=1}^{n} \log(1 + e^{-y_{l}(w_{l}x_{2} + w_{2}x_{2} + ... + w_{m}x_{m} + b)}) + \frac{1}{2\sigma^{2}} \|w\|^{2}$ Does the λ make sense? $\lambda = \frac{1}{2\sigma^{2}}$

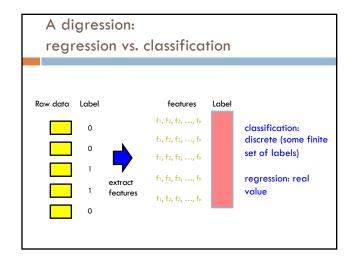


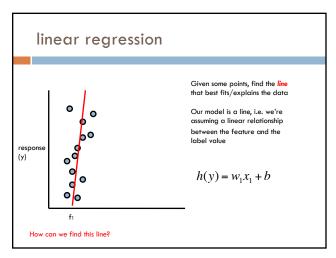


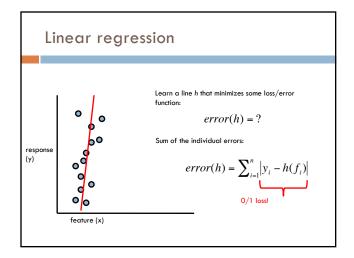


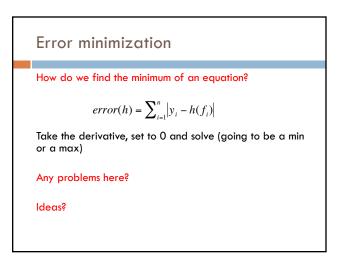


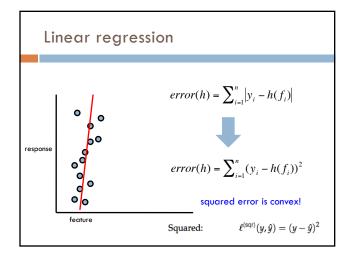


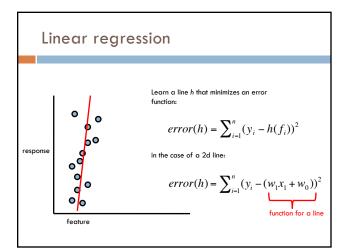












Linear regression

We'd like to minimize the error

Find w_1 and w_0 such that the error is minimized

$$error(h) = \sum_{i=1}^{n} (y_i - (w_1 f_i + w_0))^2$$

We can solve this in closed form

Multiple linear regression

If we have m features, then we have a line in m dimensions

$$h(\bar{f}) = w_0 + w_1 f_1 + w_2 f_2 + \dots + w_m f_m$$

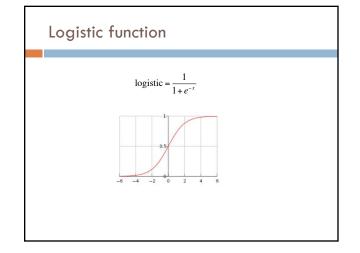
Multiple linear regression

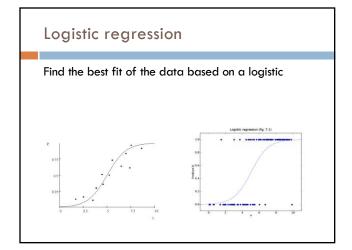
We can still calculate the squared error like before

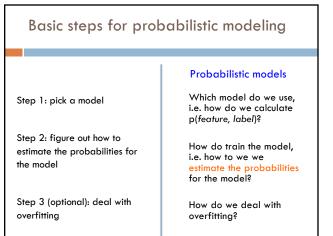
$$h(\bar{f}) = w_0 + w_1 f_1 + w_2 f_2 + ... + w_m f_m$$

$$error(h) = \sum\nolimits_{i = 1}^n ({{y_i} - ({{w_0} + {w_1}{f_1} + {w_2}{f_2} + ... + {w_m}{f_m}}))^2}$$

Still can solve this exactly!







Probabilistic models summarized

Two classification models:

- Naïve Bayes (models joint distribution)
- Logistic Regression (models conditional distribution)
 - In practice this tends to work better if all you want to do is classify

Priors/smoothing/regularization

- Important for both models
- □ In theory: allow us to impart some prior knowledge
- In practice: avoids overfitting and often tune on development data